Project:	Date:	Approval:	Qty:	Item#:	600WTS24X96S



Regency Spec Line 24" x 96" 14-Gauge 304 Stainless Steel Commercial Open Base Work Table

#600WTS24X96S







Technical Data

Length	96 Inches
Width	24 Inches
Height	34 Inches
Backsplash	Without Backsplash
Base Style	Open
Configuration	Straight
Features	ADA Compliant NSF Listed
Gauge	14 Gauge
Leg Construction	Stainless Steel

Features

- 14-gauge type 304 stainless steel top offers greater durability and corrosionresistance than type 430
- Stainless steel cross bracing adds stability
- 15/8" stainless steel legs with adjustable metal bullet feet
- Large table is perfect for multiple workers and a variety of prep tasks
- Open base allows for additional storage space and adjustable feet provide stability
- Open base allows for additional storage space and adjustable feet provide stability

Certifications



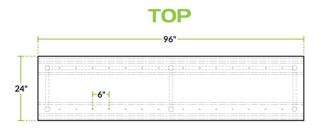


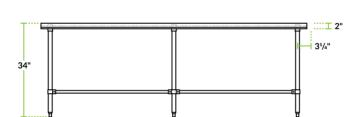
ADA Compliant

Technical Data

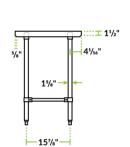
Number of Legs	6 Legs
Size	24" x 96"
Stainless Steel Type	Type 304
Table Style	Open Base
Tabletop Material	Stainless Steel
Top Capacity	910 lb.
Usage	Heavy Duty

Plan View





FRONT



SIDE

Notes & Details

This Regency Spec Line 24" x 96" stainless steel commercial open base work table is a versatile addition to your kitchen. Constructed from durable, easy-to-clean 14-gauge, 304-series stainless steel, this work table offers superior corrosion resistance and durability compared to other work tables made of 430-series stainless steel. It's perfect for a variety of tasks, making it extremely versatile. The open base design helps with easy cleaning, and assembly is simple using the included hardware. Due to its stainless steel construction, it's built to withstand the daily tasks in your restaurant, cafe, or bakery. Great for rolling out dough or chopping fruits and vegetables, you can provide your staff with additional work space to complete tasks efficiently.

443/4

With a working height of 34", you can create a comfortable work station for your employees. For increased stability, this work table includes $1\,1/4$ " diameter stainless steel cross bracing and (6) $1\,5/8$ " diameter 18 gauge stainless steel legs. Adjustable, stainless steel bullet feet allow you set up your table to best fit your needs.

⚠ WARNING: This product can expose you to chemicals including lead, which are known to the State of California to cause cancer, birth defects, or other reproductive harm. For more information, go to www.p65warnings.ca.gov.