Cooking Performance Group GM-CPG-15-NL 15" Gas Countertop Griddle with Manual Controls - 30,000 BTU









Certifications



ETL Sanitation



3/4" Gas Connection



Field Convertible (Gas)



ETL, US & Canada

tem #:	351GMCPG15NL	Qty:
Project:		
Approva	1:	Date:

Features

- 30,000 BTU burner
- Standing pilot for instant ignition
- Heavy-duty, adjustable feet provide stability
- · Made of durable, easy-to-clean stainless steel
- Field convertible to liquid propane; includes orifice for connection

Technical Data

Width	15 Inches
Depth	29 5/16 Inches
Height	16 5/16 Inches
Cooking Surface Width	15 Inches
Cooking Surface Depth	20 Inches
Backsplash	With Backsplash
Burner BTU	30000 BTU
Burner Style	U-Shaped
Control Type	Manual
Cooking Surface Material	Polished Steel

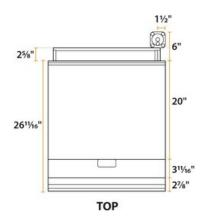
Cooking Performance Group GM-CPG-15-NL 15" Gas Countertop Griddle with Manual Controls - 30,000 BTU

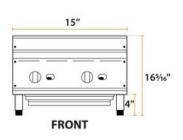


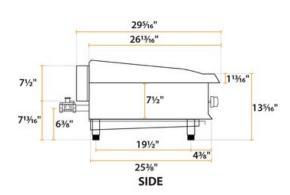
Technical Data

Features	Massachusetts Accepted Plumbing Product	
Installation Type	Countertop	
Number of Burners	1 Burner	
Number of Controls	1 Controls	
Plate Thickness	3/4 Inch	
Power Type	Natural Gas	
Total BTU	30000 BTU	
Туре	Griddles	
Usage	Medium Duty	

Plan View







Cooking Performance Group GM-CPG-15-NL 15" Gas Countertop Griddle with Manual Controls - 30,000 BTU



Notes & Details

This Cooking Performance Group GM-CPG-15-NL 15" countertop griddle boasts a powerful 30,000 BTU stainless steel U-shaped burner with a standing pilot for instant ignition that makes it a fantastic choice for busy snack bars, concession stands and take-out restaurants! Great for burgers, bacon, cheesesteak, and other meats, this unit's manual control offers added appeal to experienced chefs who prefer the "feel" of manual controls, while the 3/4" thick, 15" wide polished steel cooking surface features an impressive 20" depth that is sure to deliver all of the workspace needed.

The Cooking Performance Group GM-CPG-15-NL countertop griddle is made of stainless steel that is both durable and extremely easy to clean, includes back and side splashes to protect your walls and countertops, and even has a full width waste tray to provide you with a complete package of excellent performance and worry-free maintenance! It has a 3/4" rear gas connection and ships ready to connect to a natural gas supply, but includes a liquid propane orifice kit for simple field conversion.

△ WARNING: This product can expose you to chemicals including lead, which are known to the State of California to cause cancer and birth defects or other reproductive harm. For more information, go to www.p65warnings.ca.gov.