

Profit from the Eagle Advantage®

Specification Sheet

Short Form Specifications

Eagle Floor Mounted Mop Sink, model _____. Constructed of type 304 stainless steel, with 8" or 12" deepdrawn coved corner sink with drain and flat strainer plate.



Options / Accessories

- □ 3-Pole mop holder
- ☐ 4-Pole mop holder
- ☐ Hose and bracket
- □ Service faucet

Item No.: ______ Project No.: _____ S.I.S. No.: _____

Mop Sinks

MODELS:

- □ F1916 □ F2820
- □ F1916-12 □ F2820-12

Sink Bowl

- Heavy gauge type 304 stainless steel.
- Deep-drawn one piece seamless construction, using state-of-the-art hydraulic presses.
- Generous radius with a minimum dimension of 3" (76mm), rectangular for maximum capacity.
- Drain is 2" (51mm) NPS nickel-plated cast bronze body, with removable snap-on stainless steel flat strainer plate.
- 8" (203mm) water level with 8¼" (222mm) flood level, or 12" (610mm) water level with 12¾" (324mm) flood level.

Top

- 16 gauge type 304 stainless steel.
- Exclusive anti-splash double-offset "V" edge prevents spillage.

Skirt

- Heavy gauge type 304 stainless steel.
- Stud-bolted to underside of top in a concealed manner, providing a clean visual appearance.
- Full skirt allows for tight sanitary seal.

Design and Construction Features

- A superior floor sink designed for institutional use as well as those installations which require quality and durability.
- Entire top assembly is fused, welded, and planished, providing a one-piece seamless floor sink.
- Welded areas are high-speed belt blended to match adjacent surfaces with continuity of satin finish.
- Water supply is ½" (13mm) IPS for hot and cold lines.
- · Wall-mount faucets are available as options.

EAGLE GROUP

100 Industrial Boulevard, Clayton, DE 19938-8903 USA

Phone: 302-653-3000 • Fax: 302-653-2065

www.eaglegrp.com

Foodservice Division: Phone 800-441-8440 MHC/Retail Display Divisions: Phone 800-637-5100

For custom configuration or fabrication needs, contact our **SpecFAB® Division**. Phone: 302-653-3000 • Fax: 302-653-3091 • e-mail: specfab@eaglegrp.com





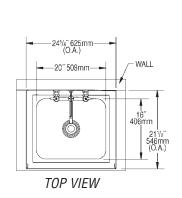


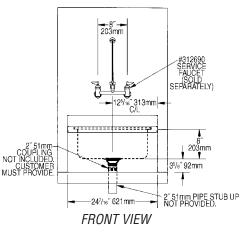
EG20.01 Rev. 11/11

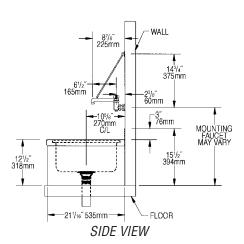


Item No.:	
Project No.:	
S.I.S. No.:	

Mop Sinks







(NOTE: model #F1916 shown above)

	<u>bowl size</u> width x length x depth		overall size width x length		weight	
model #	in.	mm	in.	mm	lbs.	kg
F1916	16" x 20" x 8"	406 x 508 x 203	21½" x 24%"	546 x 625	35	15.8
F1916-12	16" x 20" x 12"	406 x 508 x 305	21½" x 24¾"	546 x 625	53	24.0
F2820	20" x 28" x 8"	508 x 711 x 203	25½" x 32½"	648 x 829	68	30.8
F2820-12	20" x 28" x 12"	508 x 711 x 305	25½" x 32%"	648 x 829	86	39.0

Optional Accessories for Mop Sinks

3-Pole Mop Holder weight				
	model #	description	lbs.	kg
	312688	14" x 1¼" (356 x 32mm), project out 1%" (35mm)	4	1.8

4-Pole Mop Holder weight				ght
	model #	description	lbs.	kg
	321561	24" x 4" (610 x 102mm), projects out 1" (25mm)	4.5	2.0

Hose & bracket weight				
model #	description	lbs.	kg	
312689	30" (762mm) length	8	3.6	

Service fa	weight		
model #	description	lbs.	kg
312690	8" (203mm) center, ½" (13mm) NPT female inlets, comes with vacuum breaker	11	5.0




100 Industrial Boulevard, Clayton, DE 19938-8903 USA

Phone: 302-653-3000 • Fax: 302-653-2065

www.eaglegrp.com

Foodservice Division: Phone 800-441-8440

MHC/Retail Display Divisions: Phone 800-637-5100



Printed in U.S.A. ©2011 by Eagle Group

Rev. 11/11